

SPECIFICATIONS

MAXIMUM SIZE

17 ft. wide (single gate) or 34 ft. wide (bi-parting gate), 12 ft. high

GATE BODY

Vertical double 14 gauge steel channels spaced approximately 6" apart, with 3 double rows of 3/16" lattice bars between

channels, riveted together though zinc plated steel washers

LEAD & REAR BARS 14 gauge formed steel box channels LOCKING

Hasp suitable for padlocking gate in closed position (full height lock post on single gate), self-locking steel tie-back arm to

hold gate in open position

BOTTOM ROLLERS Machined steel ball bearing swivel double-wheel rollers in 14 gauge formed steel box channel bottom track with rubber

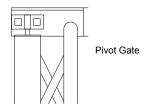
floor pads

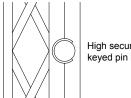
TOP GUIDE Full height vertical double 14 gauge steel channels traveling though 14 gauge fomed steel box channel top track

FINISH Factory applied black or gray paint

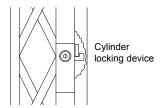
Two year limited warranty (excluding finish) WARRANTY

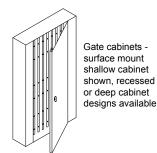
COMMON OPTIONS





High security keyed pin lock

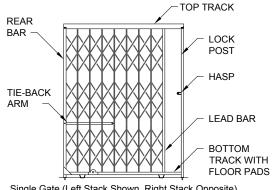




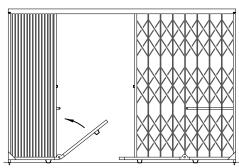
OTHER OPTIONS

- JC-1000 "Quick Release"
- Unequal Pair Gates
- Floating Gate Sections
- Portable Gates
- Powder Coat Finish

GATE DETAILS



Single Gate (Left Stack Shown, Right Stack Opposite)



Bi-Parting Gate (With Hinged Bottom Track)

JAMB DETAILS



Face Mount Single Gate (Left Stack Shown, Right Stack Opposite)



Between Jamb Mount Single Gate (Left Stack Shown, Right Stack Opposite)



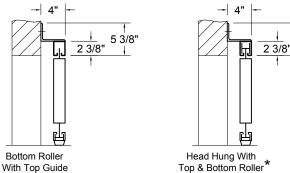


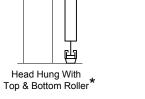
Between Jamb Mount Bi-Parting Gate

CLEARANCES:

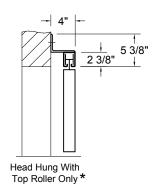
Allow approximately 2" per ft. of gate width for stacking clearance.

HEAD DETAILS (Face mount details shown - between jamb mount similar)





5 3/8'



GENERAL NOTES:

Clearances are based upon standard gate construction. Some options may require additional clearance. Shop drawings for specific applications are available. Consult factory for any information not shown.

* Available as an option



4525 Littlejohn Street • Baldwin Park, CA 91706 (626) 869-0837 • Toll Free (866) 939-3399 • Fax (626) 869-0841 www.lawrencedoors.com

DC-12/17